



PERÚ

Ministerio
de Educación

APRENDO
en casa
Educación Primaria

English: Level Pre-A1

WEEK 20

I Am a Responsible Community Member*

Actividad 1

“I Am a Responsible Community Member”



LET'S SELF-ASSESS!

¿Puedes elaborar un *collage* en inglés, en el que describas las actividades que realizas para ayudar en tu comunidad? Aquí no hay respuestas correctas o incorrectas, lo importante es responder con honestidad. No es necesario que imprimas esta actividad, puedes señalar tus respuestas con tu dedo, según corresponda.



	¿Puedo hacerlo?	Sí	No
1.	¿Puedo describir mis preferencias relacionadas con alimentos, animales y colores en un texto breve y sencillo en inglés?		
2.	¿Puedo describir las actividades que realizo para ayudar a mi comunidad en un texto breve y sencillo en inglés?		



LET'S WARM UP!

Match the words with the pictures. Write your answers in your notebook. Follow the example.



1

I plant trees.

2

I recycle plastic bottles.

3

I sweep the sidewalk.

4

I reuse a shopping bag.

a



b



c



d




I Am a Responsible Community Member

LET'S READ!


Read and listen to the text.



Hi, my name is Lucy. My favourite animal is a jaguar. The jaguar has my favourite colours: orange, white and brown. The jaguar is endangered because of hunting.



I don't like French fries because they aren't healthy. I prefer fish and broccoli.



I am a responsible community member when I don't throw trash on the street.



I love my community because I help elderly people by carrying their groceries.



I LOVE MY COMMUNITY



I am a responsible community member because I recycle plastic bottles.



I love my community because I don't use plastic bags but I reuse my shopping bag.




I Am a Responsible Community Member

Hello, my name is Karen. My favourite animal is the condor because it is a big bird. The condor is endangered because of deforestation.

I like chicken and vegetables, but I don't like green beans because they are not tasty.

I am a responsible community member because I give a seat to elderly people.

I help my community when I clean up the park.



I LOVE MY COMMUNITY



I am a responsible community member because I plant trees.

I help my community when I sweep the sidewalk.



LET'S UNDERSTAND!

Exercise 1: Based on the reading, circle the correct answer. Write your answers in your notebook. Follow the example.



1 Lucy is a responsible community member because she recycles _____.

- a** plastic bottles
- b** trash
- c** water



2 Lucy helps _____ by carrying their groceries because she loves her community.

- a** adult people
- b** adolescents
- c** elderly people



3 Lucy helps her community because she reuses a shopping _____.

- a** toy
- b** bag
- c** car



4 Karen helps her community when she _____.

- a** sweeps the sidewalk
- b** cleans his bedroom
- c** washes his hands



5 Karen is a responsible community member because she cleans up _____.

- a** the dishes
- b** the house
- c** the park



Exercise 2: Based on the reading, complete the sentences. Write your answers in your notebook. Follow the example.



1 Lucy loves her _____ because she helps elderly people.

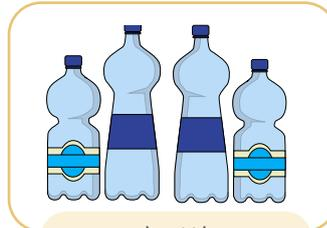


a. community

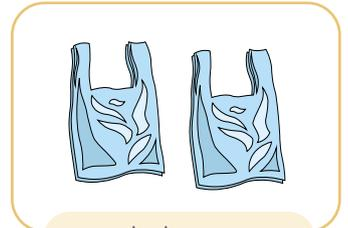


b. house

2 Lucy recycles plastic _____ because she is a responsible community member.



a. bottles



b. bags

3 Lucy helps her community because she doesn't use a _____.




a. shopping bag




b. plastic bag

4 Karen is a responsible community member because she gives _____ to elderly people.

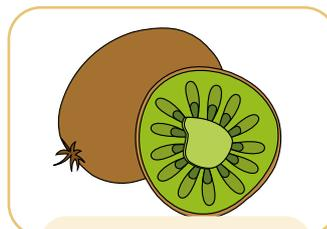


a. a seat

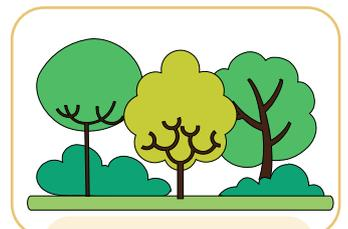


b. fruits

5 Karen helps her community when she plants _____.



a. kiwi



b. trees

LET'S OBSERVE!

Look, listen and repeat.



I am a responsible
community member
because:

I reuse my shopping bag.




I help my community
when:

I clean up the park.



I give a seat to elderly people on the
bus.



I sweep the sidewalk.



I recycle plastic bottles.



I plant trees in my park.



LET'S PRACTISE!

Exercise 1: Complete the sentences with the words from the box. Write your answers in your notebook. Follow the example.



ACTIVITIES TO BE A RESPONSIBLE COMMUNITY MEMBER:



clean up



sweep



reuse



give



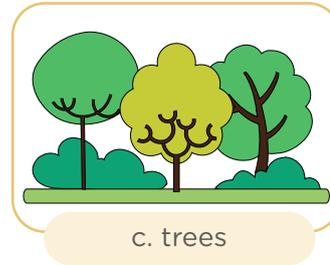
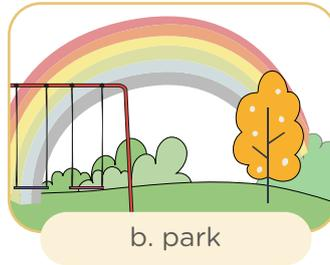
recycle

- 1 I ____ reuse ____ my shopping bag because I love my community.
- 2 I help my community when I _____ plastic bottles.
- 3 I _____ the sidewalk because I love my community.
- 4 I am a responsible community member when I _____ a seat on the bus.
- 5 I help my community when I _____ the park.

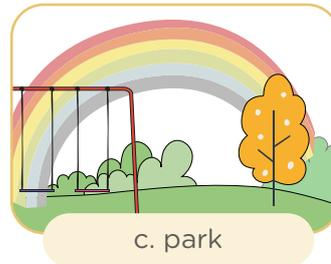
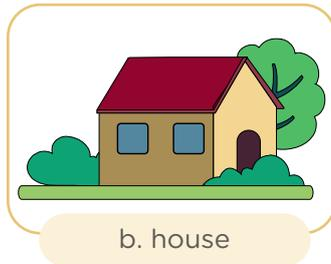
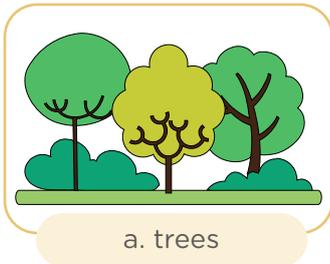


Exercise 2: Complete the sentences with the correct words. Write the answers in your notebook. Follow the example.

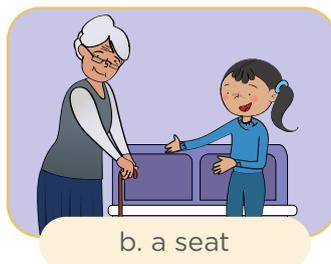
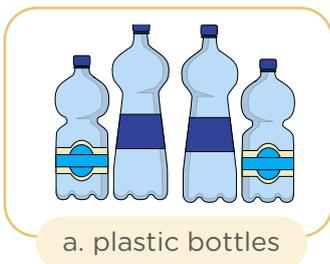
1 I sweep the sidewalk because I love my community.



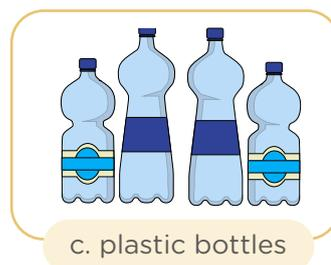
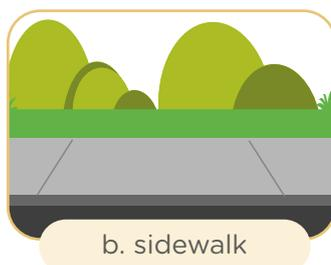
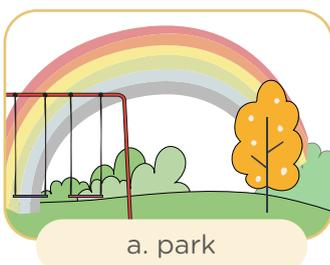
2 I help my community when I clean up the _____.



3 I am a responsible community member because I give _____ on the bus.



4 I help my community when I recycle _____.





Exercise 3: Look at the pictures and write sentences. Write your answers in your notebook. Follow the example.

1. I give a seat to a lady with a baby because I love my community.



2. I love my community because I _____ bag.



3. I _____ because I love my community.



4. I help my community when _____.



5. I am a responsible community member because _____.



Actividad 2

“Do it yourself - DIY”




LET'S CREATE!

Make a *collage* with the title "I Love My Community". Use the vocabulary that you learned this week. Follow the example.



Go to "Glossary" to learn more vocabulary about ways to be a responsible community member.



Es importante que tengas en cuenta estos criterios cuando elabores tu *collage*.

MI COLLAGE	SÍ	NO
1. Escribí cuatro (4) oraciones en inglés, como mínimo, acerca de las actividades que realizo para ayudar a mi comunidad.		
2. Utilicé el vocabulario aprendido en la ficha y en el glosario.		
3. Acompañé mis oraciones con dibujos o imágenes.		



LET'S SHARE

Comparte tu *collage* con tus padres, hermanas, hermanos y personas que estén en tu casa. Si fuera posible, tómale fotos a tu *collage* y compártelo con tu profesor/a y compañeras y compañeros.

